**Journal on Mathematics Education** Volume 9, No. 1, January 2018, pp. 55-68



# THE ANALYSIS OF PROPORTIONAL REASONING PROBLEM IN THE INDONESIAN MATHEMATICS TEXTBOOK FOR THE JUNIOR HIGH SCHOOL

# Rahmah Johar, Sri Yusniarti, Saminan

Universitas Syiah Kuala, Jl. Teuku Nyak Arief, Kopelma Darussalam 23111, Banda Aceh, Indonesia Email: rahmahjohar@fkip.unsyiah.ac.id

# Abstract

The lack of Indonesian students achievement in the international assessment is due to several factors. Students are not familiar with the problems requiring reasoning, in particular the proportional reasoning. This research aims to identify the distribution and the Level of Cognitive Demands (LCD) of the proportional reasoning problems found in the Year 7 and Year 8 mathematics textbooks based on the 2013 curriculum (revised edition 2014). The data collection was conducted by identifying the proportional reasoning problems found in the whole chapters of the textbooks which are then analysed and classified using the Smiths and Stein's criteria of LCD (1998). The results reveal that the proportional reasoning problems were only found in the three of 17 chapters namely ratio and proportion, rectangle and triangle, and Pythagorean Theorem, which represent different LCD including Lower-LCD (Low-M and Low-P) and Higher-LCD (High-P). Out of 69 proportional reasoning problems found in the textbooks, the percentage of higher-LCD problems (n=29 ; 42.03%) is less than lower-LCD (n=40;57.97%). In addition, the higher-LCD problems found were only the high-P type. None was found to meet the requirement of High-DM demanding students to conduct 'doing mathematics', complex approach and self-monitoring or self regulation of students' cognitive process. It is recommended that the proportional reasoning problems, should be provided in each topic in Indonesian mathematics textbooks.

Keywords: Text Book, Proportional Reasoning Problems, The 2013 Curriculum, Level of Cognitive Demands

### Abstrak

Rendahnya prestasi siswa Indonesia pada assesmen internasional dipengaruhi oleh beberapa faktor. SiswaIndonesia tidak terbiasa dengan bentuk soal-soal yang menuntut penalaran, khususnya penalaran proporsional. Penelitian ini bertujuan untuk mengidentifikasi distribusi dan Level of Cognitive Demands (LCD) dari soal-soal penalaran proporsional yang terdapat pada buku teks Kurikulum 2013 kelas VII dan VIII (edisi revisi 2014). Pengumpulan data dilakukan dengan cara mengidentifikasi soal-soal penalaran proporsional yang terdapat pada buku teks Kurikulum 2013 kelas VII dan VIII (edisi revisi 2014). Pengumpulan data dilakukan dengan cara mengidentifikasi soal-soal penalaran proporsional yang terdapat pada keseluruhan bab pada buku teks tersebut yang selanjutnya dianalisis dan diklasifikasikan menggunakan kriteria LCD yang dikemukkan oleh Smith dan Stein (1998). Hasil penelitian menunjukkan bahwa soal penalaran proporsional hanya terdapat pada tiga dari 17 pokok bahasan, yaitu perbandingan, Segiempat dan Segitiga, dan Teorema Pythagoras, yang mewakili tingkatan LCD yang berbeda, yaitu Lower-LCD (Low-M dan Low-P) dan Higher-LCD (High-P). Dari 69 soal penalaran proporsional pada buku teks, soal yang memenuhi higher LCD (n=29;42,03%) lebih sedikit dari soal lower LCD (n=40;57,97%). Soal Higher LCD yang ditemukan hanya jenis High-P, tidak ada yang memenuhi jenis High-DM yang menuntut siswa melakukan doing mathematics.,menggunakan pendekatan penyelesaian yang kompleks, dan membutuhkan self-monitoring atau self regulation dari proses kognitif. Sebaiknya pada buku teks matematika Indonesia disediakan soal penalaran proporsional di setiap pokok bahasan dan juga ada soal yang memenuhi level paling tinggi yaitu High-DM.

Kata kunci: Buku Teks, Soal Penalaran Proporsional, Kurikulum 2013, Level of Cognitive Demands

*How to Cite*: Johar, R., Yusniarti, S., & Saminan. (2018). The analysis of proportional reasoning problem in the indonesian mathematics textbook for the junior high school. *Journal on Mathematics Education*, 9(1), 55-68.

It is hoped that the implementation of education in Indonesia can develop students' personality as the generation of the nation who are expected to improve the nation and country. Curriculum is one of the factors that contribute to the development of students. The development of current curriculum in Indonesia is based on the challenges of both internal and external educational advancement. The

internal challenges are related to the current situation of education with eight standard of education and the growth of Indonesian population. The external challenges are the quality of education, infestation and transformation at the educational sector and international assessment such as PISA and TIMSS. The results of PISA 2011 show that nearly 95 percent of Indonesian students are at the intermediate level of the four levels of Advanced, High, Intermediate and Low. On the other hand, 40 percent of Taiwanese students are able to achieve at the high and advanced level (Kemdikbud, 2014). The problems used to measure students' cognitive ability in the international assessment are divided into four categories including: (i) low, measuring the ability up to the level of knowing, (ii) intermediate, measuring the ability up to the level of applying, (iii) high, measuring the ability up to the level of reasoning and (iv) advance, measuring the ability up to the level of reasoning with incomplete information. The problems used in the international assessment are not only from the low cognitive level such as remembering, understanding and applying but also from the high cognitive level such as reasoning including the ability to analyze, generalize, synthesize, assess, and solve nonroutine problems (OECD,2015). These are considered by the government in the evaluation of the educational system which results in the change of curriculum.

The change of curriculum in Indonesia leads to the change of textbooks as the content of the textbook should be in line with the standard content of the curriculum. A good book should follow the development of knowledge and technology. Textbooks are one of the main resources used at schools which results in teachers' teaching strategies are often based on the content of the textbooks used (Freeman & Porter, 1989; Reys, Reys, & Chavez, 2004). Therefore, a textbook plays an important role in determining students' involvement and opportunities. In addition, mathematics textbooks have a significant role in assisting teachers in planning the lesson (Alajmi, 2012). Textbooks are strongly related to students' performance (Tornroos, 2005; Xin, 2007). In conclusion, textbooks are expected to help students in learning in order to improve the education.

There were a number study about analysis of mathematics textbook. Kolovou et al. (2009) mentioned that the problems provided in textbooks in the Netherlands mainly consist of procedural problems. Vincent and Stacey (2008) found that some best seller books in Australia emphasized more on memorization and procedures without connection. Bergvist (in Boesen, Lithner and Palm, 2010) showed that most of the learning environment such as teaching, textbooks and the test created by teachers were focused on the procedural algorithm without giving students enough opportunities for students to learn various reasoning. Related to Indonesian textbook, there was only 10 percent of context based problems that give students freedom to solve while the other 85 percent give students the required information to solve the problem without giving students opportunities to choose their own relevant information (Wijaya, 2015). It means most of problems in Indonesian mathematics textbook were focused on the clear procedural or algorithm.

Especially on the topic of ratio and proportion, Marie (2016) mentioned that textbooks in Swedish provided less opportunity for students in problems related to ratio problems using both additive and

multiplicative strategies, identifying the structure of multiplication and proportional thinking, and using meaning from representation symbol. Shield and Dole (2002) analyzed Australian junior high school textbook and found the limitation definition of the topic of ratio and proportion. Furthermore, Shield and Dole (2013) also found that the limitation of the textbook in introducing the understanding related to the proportional reasoning including the understanding in connecting the relation of mathematics structure to solve problems of various situations related to the context of proportional reasoning. Some studies found the limitation of mathematics textbook for developing students' proportional reasoning, except study of Bayazit (2013). His exploration concluded that in Turkish mathematics textbook had included different level of proportional reasoning tasks, even 75 percent of the proportional reasoning tasks are classified as the higher-level problems. It means the tasks need connection among mathematical representation or between mathematics and non-mathematics topic, required non algorithmic thinking, and asked students doing mathematics

A proportion is a statement of equality of two ratios, i.e.,  $\frac{a}{b} = \frac{c}{d}$  (Tourniaire and Pulos, 1985). While the reasoning used to show that two numbers are similar in proportional relationship known as proportional reasoning (Post, Behr, & Lesh, 1988; van de Walle, 2008). Such reasoning is crucial for both solving everyday problems and understanding the higher level of mathematics; it also used across other dicipline, such as natural and social science (Post, Behr, & Lesh, 1988).

There are three types of proportional reasoning tasks developed by the Rational Number Project, namely missing value, numerical comparison, and quatilative prediction/comparison. Karplus' Tall-Man-Short Man is one of the example of *missing value problems*. The problem is in the figure, it is given that the Mr. Short height 6 paper clips when it is measured by paper clips and is 4 buttons when measured by buttons. On the other hand, the height of Mr Tall is 6 buttons when measured by button, what is the height of Mr. Tall when measured using paper clips. One of the example of *numerical comparison* is the orange juice task. The students are provided with the information that the orange-juice mix in the glass is marked by shaded area and the water is not shaded. Then, the student are required to imagine then the orange-juice mix is put into the jug followed by the water. Students are then asked to evaluate which jug has the highest level of orange juice flavor or whether the mixtures in the jug would have the same flavour. One of the example of *qualitative comparison* is when there is two friends hammered a line of nails into different boards. Bill hammered more nails than Greg. Bill's board was shorter than Greg's. On which board are the nails hammered closer together? (Cramer & Post, 1993).

A direct proportion and inverse proportion are parts of proportional relationship. The difference between these proportion is indicated by the direction of change, whether it is the same or the opposite. It is called a direct proportion when change is occurred at the same direction or it is called an inverse direction when the change goes into different direction. The examples mentioned earlier are the examples of a direct proportion. The example of *inverse proportion* is that when there are 6 labors, the time spent to harvest the apples is 6 days, how long the work will done if the number of the labors increased to 8? (Lamon, 2008).

The proportional reasoning is considered to lead students to the early formal operation in the Piaget cognitive development steps (Allain, 2000). The proportional reasoning problems are also one of the reasoning problems in the international assessment. For instance, the problem of the Trends in International Mathematics and Science Study (TIMSS) consists of three dimensions including knowing (35%), applying (35%) and reasoning (30%) (Jones, Wheeler & Centurino, 2015). Those information argued that it is important to develop students proportional reasoning in learning mathematics. Proportional reasoning problems are inserted in some mathematics topics namely: fraction, algebra, symmetry, graph, probability, etc. The proportional reasoning is not only in mathematics but also in other subject such as physics related to speed, momentum, etc (Van de Walle, 2008).

There is no research explore the distribution of the proportional reasoning problems in the Indonesian mathematics textbook. Thus, the main research problems of this study are: 1) how is the distribution of the proportional reasoning problems in the textbook based on the 2013 curriculum?, and 2) how is the cognitive level of proportional reasoning problems in the mathematics textbooks of Year 7 and Year 8 based on the 2013 curriculum?

# **METHOD**

This research employs descriptive qualitative method to identify the distribution of the proportional problems included in each chapter in the Year 7 and Year 8 of the Indonesian mathematics textbook of the 2013 curriculum (2014 revised edition) and to identify the cognitive level the proportional reasoning problems found. At that time, mathematics textbook for Year 9 had not been published yet. Proportional reasoning problems are chosen from problems in exercise, problems in the end of each chapter, and problems in the end of semester for year 7 and 8 of textbook. The chapters of year 7 textbook for semester 1 are number, set, ratio and proportion (part A), line and angle. The chapters of year 7 textbook for semester 2 are rectangle and triangle, linear equation and linear inequality in one variable, social arithmetic, transformational geometry, statistics (part A) and probability (part A). The chapters of year 8 textbook for semester 1 are coordinate system, algebraic operation, function, equation of lines, phytagorean theorem, and statistics (part B).The chapters of year 8 textbook for semester 2 are linear equation of two variables. quadratic equation, circle, three dimension, proportion (part A), and probability (Part B). The total different chapters is 17 chapters (As'ari et al., 2014b, 2014c, 2014d).

The research stages are conducted based on the analysis of Miles and Huberman (2014), namely reducing data, presenting data, and drawing conclusion. The first stage, reducing data, is conducted by identifying the proportional reasoning problems in each chapters in the Year 7 and Year 8 textbooks. The problems are then classified based on the criteria of Level of Cognitive Demands (LCD) Smith and Stein (1998) due to this criteria is complete and relevance to Bloom's Taxonomysuch as knowledge, comprehension, application, analysis, sinthesis, and evaluation.

We summarized that LCD was divided into two categories including Lower-LCD and Higher-LCD.

The category of lower-LCD is divided into two categories. First, Lower-level demand (memorization/Low-M), the characteristics include: (i) remembering the fact, rules, formula or definition learned before, (ii) not being able to solved using procedures because the procedures have not learned yetand (iii) there is no connection between concept and definition including facts, rules, formulas and definition that are currently learned and the ones that will be learned. Second, Lower-level demand (procedures without connection/Low-P), the characteristics include: (i) the algorithm used is the simple algorithm that has been found daily, (ii) no connection between concept and meaning which are the base of the procedures used, (iii) focusing on the correct answer in developing mathematical understanding and (iv) other explanations focused on the description of the procedures used are not required.

The category of Higher-LCD is divided into two categories. First, Higher-level demands (Procedures with connections/High-P),the characteristics are: (i) students' attention is focused on the use of procedures to be developed to the higher level of understanding mathematical concepts and ideas; (ii) it is suggested to use procedures that are in general connected to the based conceptual ideas in order to narrow the unclear algorithm of the basic concepts, (iii) it is usually described in various ways, such as visual diagram, manipulative symbol and problem situation to assist the representation in solving problems Second, the Higher-level demands (doings mathematics/High-DM), the characteristics are: (i) more thinking is needed in analyzing, well-trained, complex approach and non-algorithmic thinking-a predictable, or the solution which is not immediately given in the task, task instruction or the work-out example, (ii) demanding self-monitoring or self regulation of one's cognitive process, (iii) students are required to connect the knowledge and relevant experience, and use them to solve the task, , and (iv) major cognitive efforts are needed and may involve some level of students' anxiety because of unexpected characteristics of the required solution.

The second stage is presenting data that is conducted by tabulation. Tabulation can be conducted towards the results of identification of proportional reasoning problems found in order to assist the researchers in drawing conclusion and identifying the number of proportional reasoning problems in each chapter and in each category of LCD. The next stage is conducting triangulation after the researchers obtain the results of the analysis in order to evaluate the validity of the findings. This process can be done using FGD (Focus Group Discussion). The FGD participants are the experts in the field of mathematics education. The criteria of FGD members involved in this research is: 1) knowing and understanding the mathematics materials in junior high school, 2) the mathematics teachers with at least 3 years of experience, 3) the lecturer at the mathematics education department who are at least having master degree, 4) being active as the national instructor and keynote speaker in the field of mathematics education. The FGD participants include two lecturers, two teachers and one instructor from the institution of educational quality guarantor (LPMP) of Aceh.

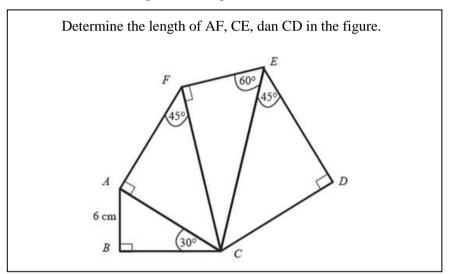
The third stage is drawing conclusion based on the results validated. The results obtained is the distribution data of proportional reasoning problems in the Year 7and Year 8 textbooks of the 2013 curriculum and the Level of Cognitive Demand (LCD) of the proportional reasoning problems.

#### **RESULT AND DISCUSSION**

### The distribution of proportional reasoning problems

The results shows that there are four chapters in the Year 7 textbook of semester 1 and only one chapter has the proportional reasoning problems namely the chapter of Ratio and proportion. Similarly, the Year 7 textbook of semester 2 also has four chapters and the proportional reasoning problems are only found in one chapter namely, the chapter of rectangle and triangle. In the Year 8 textbook of semester 1, one out of six chapters has the proportional reasoning problems, namely the chapter of pythagorean theorem. The proportional reasoning problems are also found in only one chapter out of five chapter of the Year 8 textbook of semester 2, namely the chapter of proportion.

One of the example of the application of proportional reasoning in the topic of pythagorean theorem is presented in Figure 1. The students use ratio of the length of the opposite side of the angle  $30^{\circ}$  to the length of hyphotenuse to solve the problem. This ratio is proved by the students in the activities provided in the textbooks, i.e., 1:2. Apart from using the ratio, the students also connect the pythagorean theorem to determine the length of the requested sides.



Source: Year 8 textbook (As'ari et al., 2014c, p. 158)

Figure 1.The example proportional reasoning problem found in Pythagorean Theorem chapter

In general, there are only three out of 17 chapters taught in Year 7 and Year 8 and are included in the Indonesian mathematics textbook consisting of proportional reasoning namely, proportion it self and 'rectangle and triangle', and Pythagorean theorem. Even though the proportional reasoning problems are rarely found in the textbooks, the context are varied. For instances, Figure 2 presents the proportional reasoning in the Year 8 textbook related to the context of currency exchange of Indonesian Rupiah (IDR) to some other currencies. If you are going to travel or study overseas, you need to know about the currency exchange system. Complete the following table to show some currency exchange to identify how much money needed to exchange to Indonesian Rupiah (IDR).

Kurs Penukaran Mata Uang							
Countries	Currency	Rate (Rupiah)					
Saudi Arabia	Real	3,170.23					
Thailand	Bath	369.57					
Italy	Euro	16,091.76					
Japan	Yen	115.36					
South Korea	Won	11.21					
Australia	Australian Dollar	10,807.10					
The United States of	United States Dolar	11,889.00					
America (USA)							
United Kingdom (UK)	Pound	19,444.46					
Source:Bank of Indonesia, Exchange rate per 3rd December 2013							

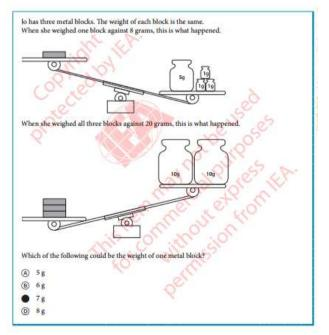
a. Which country you wish to visit among the eight countries mentioned in the table?

- b. Create a table indicating the Indonesian exchange rate to the currency of your destination countries (at least 5 currency exchange)
- c. Explain of how you convert the Japanese to UK currency!

# Source: Year 8 textbook (As'ari et al., 2014d, p. 148)

Figure 2. The example of proportional reasoning problem related to the conetxt of foreign currency exchange

Actually, proportional reasoning problem can be inserted to each mathematics topic. The following problem at Figure 3 is an example proportional reasoning problem related to topic of algebra in TIMSS 2011 (Mullis, 2012, p. 131).



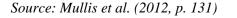


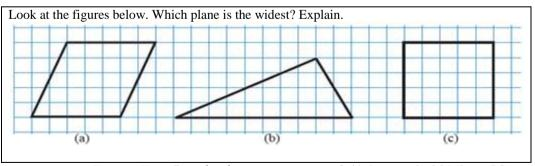
Figure 3. The example proportional reasoning problem related to topic of algebra

The proportional reasoning problems are located in different chapters in the text book and therefore there is the connection between the concepts of proportional reasoning problems and different mathematics topics involving materials such as fraction, algebra, symmetry, etc Van de Walle, 2008). A good mathematics curriculum integrates different topics in order to assist students to enrich their knowledge and skills. For instance, the proportional reasoning problems should be provided in many contexts, such as percentage, symmetry, scale, equation of lines, gradient, relative frequency histogram and probability problem (NCTM, 2000). This is due to the fact that the proportional reasoning problem is considered to be able to lead student to the formal operation stage (Allain, 2000).

# The classification of the problems based on Level of Cognitive Demands (LCD)

The proportional reasoning problems in each chapter of Year 7 and Year 8 textbooks is analyzed using the criteria of LCD developed by Smith and Stein by authors. We concluded that there are 70 proportional reasoning in the textbooks. The distribution is 43 proportional reasoning problems in Year 7 semester 1, three of the proportional reasoning problems are found in the Year 7 textbook of semester 2, four problems are found in the Year 8 textbook of semester 1 and 20 problems are found in the Year 8 textbook of semester 2. Then the participants of FGD also classified problem reasoning problems.

The classification of the proportional reasoning problems of the authors and the participants of FGD was different for 12 proportional reasoning problems. Therefore, discussion is conducted between the researchers and the participants of FGD to re-examine the problems based on the criteria of LCD. For instances, authors identified that one of the problems (presented in Figure 4) is a proportional reasoning problem but FGD participants think that the problem is not proportional reasoning problem. After reviewing the problem together, it was then decided that the problem is not proportional reasoning problem but a comparison problem. Thus, it is decided that there are 69 problems identified as the proportional reasoning problems in the textbooks.



Source: Year 7 textbook, competency test 1 (As'ari et al., 2014b, p. 56)

Figure 4. Not a proportional reasoning problem

Another problem discussed and the level changed is presented in Figure 5. The authors considered the problem as Low-P (Procedures without connection) based on the criteria of LCD. While FGD participants think the problem was categorized as the High-P (Procedures with connection) as they argued that Low-P problems do not require explanation. In fact, the most significant problem of Low-P and High-P level problems is not based on the demand of explanation of the procedures but based on the demand of the problems for connection among mathematics, or between mathematics, and non-mathematics topic. Finally, both the researcher and the FGD participants agreed that the problems as presented in Figure 5 is classified as Low-P problem.

Salma wants to make a cup of coffee for her father. She knows that to make a cup of coffee she need 2 spoons of coffee. Salma said 'I am sure that the amount of coffee is always one more from the number of cups I need to serve'. Do you agree with Selma? Explain your answer.

*Source: Year 7 textbook, exercise 3.3 (As'ari et al., 2014a, p. 191)* Figure 5. The problem which level is changing

The following explanation presents the agreement between researchers and FGD participants regarding the classification of proportional reasoning problems based on Level of Cognitive Demands (LCD). The example of Low-M problem (memorization) from the textbook is presented in Figure 6. This problem required remembering facts, rules, formula or definition learned, such as rule to count distance of walk per an hour. The problems are clear and can be solved without any double meaning.

Choose the fastest pedestrian.

- Rosi walk 4.8 km in an hour
- Endang walk 9.8 km in 2 hours
- Rosuli walk 9.6 km in 1.5 hours
- Rina walk 14.4 km in 2 hours

Source: Year 7 textbook, exercise 3.2 (As'ari et al., 2014a, p. 183)

Figure 6. The example of low-M level of proportional reasoning problem

The example of Low-P level problem (procedures without connection) is presented in Figure 7. This problem can be solved by using a simple algorithm, namely  $\frac{2}{12} = \frac{3}{x}$ . This problem focusing on the correct answer in developing mathematical understanding and there is no reasoning for using the procedures.

Ulus is a cook in a hotel. He is modifying the recipe to serve the guests that are increasing during holiday. The previous recipe is 2 measurement glasses of flour makes 3 dozen of *'kue pukis'*. If he changes the recipe to be 12 measurement glasses of flour, how many dozens of *'kue pukis'* can be made?

Source: Year 7 textbook, exercise 3.3 (As'ari et al., 2014a, p. 191)

Figure 7. The example of Low-P level proportional reasoning problem

The example of High-P level problem (procedures with connection) is presented in Figure 8. This problem described in visual representation and manipulative symbol. The use of procedures at this level to be developed to the higher level of understanding mathematical concepts and ideas. This level required connecting knowledge such as R, k, and d.

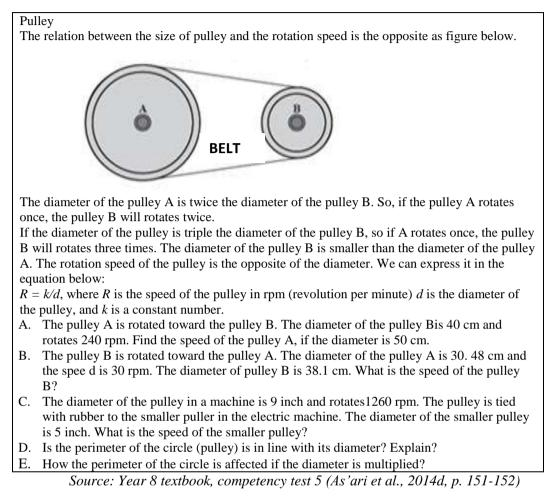


Figure 8. The example of High-P level of proportional reasoning problem

Based on the analysis of 69 proportional reasoning problems in the Year 7 and 8 textbooks, the

summary of the results and the classification of the problems are presented in Table 1.

Tabel 1. The number of problems in each Level of Cognitive Demand (LCD) in each year of schooling

Level of cognitive _ demands		Year 7		Year 8		Total	
		f	%	f	%	f	%
L CD	Low-M	3	6,67	1	4,17	4	5,8
	Low-P	26	57,78	10	41,67	36	52,17
Total of	Lower-LCD	29	64,44	11	45,83	40	57,97
	High-P	16	35,56	13	54,17	29	42,03
	High-DM	-	-	-	-	-	-
Total of	Higher-LCD	16	35,56	13	54,17	29	42.03
Т	'otal (n)	45	100	24	100	69	100

Table 1 shows that there is 45 proportional reasoning problems in Year 7 textbook consisting of 64,44% lower-LCD problems and 35,56% higher-LCD problems while in the Year 8 textbook, there are 24 proportional reasoning problems consisting of 45,83% lower-LCD problems and 54,17% higher-LCD problems. This might be because the proportion chapter in year 8 is a continuation of the chapter in Year 7. In addition, the proportional reasoning in Year 8 is related to the chapter of Pythagorean Theorem as presented in Figure 1 above. However, in total the percentage of higher-LCD problems (42.03%) is less than lower-LCD problems (57.97%).

There are two types of higher-LCD, namely: High-P and High-DM. Based on the textbook analysis, there is no High-DM problem found. High-DM problemsrequire students to conduct doing mathematics, using complex approach and demanding self-monitoring or self regulation of students' cognitive process. One of the example of the proportional reasoning problemsof High-DM level in the Turkish textbook is presented in Figure 9.

- Place your index and second fingers on the palm side of your left wrist as it is shown in the figure.
- Count the beats you feel for 15 seconds.
- Estimate how many pulses you can feel in 1 minutes, 5 minutes and 60 minutes.
- Find out the relationship between the number of pulses and the time span? Discuss it with your friends.
- Sketch the graphs of the rate of heart beats of four students in your class.

*Source: Mathematics Textbook Grade 7, p. 97 (Toker in Bayazit, 2013)* Figure 9. The example of High-DM level proportional reasoning problem in Turkish textbook

Such problem at Figure 9 should be inserted in mathematics textbooks so that students can utilize can use mathematics to solve everyday problems and develop their reasoning. Book authors an teachers also should look for other contexts that integrate mathematics with topics outside mathematics. This is because this reasoning is crucial for both solving everyday problems and understanding a higher level of mathematicals subjects across diciplines such as natural and social science (Post, Behr, & Lesh, 1988). In relation to the type of the proportional task proposed by Cramer and Post (1993), the proportional problems in the textbook are classified as *missing values tasks* and *numerical comparison tasks*, no *qualitative comparison task* was found. Though the type of qualitative comparison is important to develop students' ability in predicting qualitatively.

The finding that the number of Higher-LCD is less than the Lower-LCD is in line with Wijaya (2015) reporting that most of problems in Indonesian mathematics textbook were focused on the fix procedural or algorithm and the finding of Marie (2016) regarding Swedish mathematics textbooks that provide less opportunity for students in problems related to proportional reasoning. In contrast to the finding of the study conducted on Turkish mathematics textbooks conducted by Bayazit (2013) indicated that all cognitive level are available in the books with approximately 75% of the

proportional reasoning problem included are Higher-LCD problems. This indicates that the textbooks used in Turkey support the students' reasoning.

# CONCLUSION

Based on the results, it can be concluded that the distribution of the proportional reasoning problems in the Year 7 and Year 8 textbooks of the 2013 curriculum is not equal. There are only three chapters out of 17 chapters in the four textbooks (Year 7 semester 1, Year 7 semester 2, Year 8 semester 1 and Year 8 semester 2) consisting of the proportional reasoning problems, namely ratio, rectangle and triangle, and pythagorean theorem. It is recommended that Indonesian textbooks should provide proportional reasoning problems in each topic. Furthermore, the Year 8 textbook generally has more problems of the higher level of cognitive demands (higher-LCD) problems compared to Year 7 textbook based on the cognitive demand of proportional reasoning problems. However, the Higher-LCD problems found are only High-P problems, none of the problems are at the level of High-DM requiring students to do mathematics through activities. It is expected that the problems of various cognitive levels can help students in developing their reasoning skill. Teachers should provide more problems requiring reasoning skill by creating their own or adopting problems from different resources.

# REFERENCE

- Alajmi, A. H. (2012). How do elementary textbooks address fractions? A review of mathematics textbooks in the USA, Japan, and Kuwait. *Edu Stud Math*, 79, 239-261.
- Allain, A. (2000). Development of An Instrumen to Measure Proportional Reasoning Among Fast-Track Middle School Student. http:/repository.lib.ncsu.edu/1840.16/805/1/etd.pdf.
- As'ari. A.R, Tohir. M, Valentini. E, Imron. Z, Taufiq. I, Bornok. S, . . . Deniyanti. P. (2014a). Matematika SMP/MTs Kelas VII Semester 1 Edisi Revisi 2014 (Mathematics SMP/MTs year VII semester 1, 2014 revised edition). Jakarta: Balitbang, Kemdikbud.
- As'ari. A. R, Tohir. M, Valentino. E, Imron. Z, Taufiq. I, Bornok. S, . . . Deniyanti. P. (2014b). Matematika SMP/MTs Kelas VII Semester 2 Edisi Revisi 2014. Jakarta: Balitbang, Kemdikbud.
- As'ari. A. R, Tohir. M, Valentino. E, Imron. Z, Taufiq. I, Hariarti. N.S, Lukmana. A. L.(2014c). Matematika SMP/MTs Kelas VIII Semester 1 Edisi Revisi 2014 (Mathematics SMP/MTs year VIII semester 1, 2014 revised edition). Jakarta: Balitbang, Kemdikbud.
- As'ari. A. R, Tohir. M, Valentino. E, Imron. Z, Taufiq. I, Hariarti. N.S, Lukmana. A. L.(2014d). Matematika SMP/MTs Kelas VIII Semester 2 Edisi Revisi 2014 (Mathematics SMP/MTs year VIII semester 2, 2014 revised edition). Jakarta: Balitbang, Kemdikbud.
- Bayazit, I. (2013). Quality of the tasks in the new Turkish elementary mathematics textbook: the case of proportional reasoning. *International Journal of Science and Mathematics Education*, 11, 651-682.

- Boesen. J, Lither. J & Palm. T. (2010). The relation between types of assessment task and the mathematical reasoning student use. *Educ Stud Math*, 75(1), 89-105.
- Cramer, K & Post, T. (1993). Proportional Reasoning. Mathematics Teacher, 86(5), 404-407.
- Freeman. D.J & Porter. A.C. (1989) Do textbooks dictate the content of mathematics instruction in elementary schools?. *American Educational research Journal*. SAGE Journals.
- Jones, L. R., Wheeler, G. & Centurino, V.A.S (2015). TIMSS 2015 Science Framework.dalam Mullis, I.V.S, & Martin,M.O (Eds), *TIMSS 2015 Assessment Frameworks* (pp.29-58).Chestnut Hill, MA:TIMSS & PIRLS International Study Center, Boston College.
- Kemdikbud (2014). Konsep dan Implementasi Kurikulum 2013. Diakses dari https://kemdikbud.go.id/kemdikbud/dokumen/Paparan/Paparan%20Wamendik.pdf
- Kolouvou, A, Van den Hauzel-Panhuizen, & Bakker, A.(2009). Non-routine problem solving tasks in primary school mathematics textbooks-a needle in a haystack. *Mediterania Journal for Research in Mathematics Education*, 8(2), 31-68.
- Lamon, S. J. (2008). Teaching fractions and ratios for understanding: Essential content knowledge and instructional strategies for teachers (2nd edition). London: Lawrence Erlbaum Associates, Inc.
- NCTM. (2000). Principles and Standards for School Mathematics. United States of America: NCTM.
- Marie, L. (2016). Research finding's impact on the representation of proportional reasoning in Swedish mathematics textbooks. *Journal of Research in Mathematics Education (REDIMAT)*, 5(2), 180-204.
- Miles, M & Huberman, M. (2014). *Analisis Data Kualitatif (Qualitative data analsys)*. Translated by oleh Tjetjep Rohendi Rohidi. Jakarta: UI-Press.
- Mullis, I. V. S., Martin, M. O., Foy, P., and Arora, A. (2012) TIMSS 2011 International Results in Science.USA: TIMSS & PIRLS International Study Center Lynch.
- Post, T., Behr, M., & Lesh, R. (1988). Proportionality and the development of pre-algebra understanding. In A. Coxford (Ed.), *Algebraic concepts in the curriculum K-12*. 1988 Yearbook (pp. 78-90). Reston, VA: NCTM
- OECD (2015). Result From PISA 2015. OECD Publishing in http://www.oecd.org.
- Shield, M.J and Dole, S (2002). Investigating textbook presentations of ratio and proportion. *Proceedings of the Twenty-fifth Annual Conference of the Mathematics Education Research Group of Australasia* (608-616).MERGA 25, Auckland, N.Z.
- Shield, M.J and Dole, S. (2013). Assessing the potential of mathematics textbooks to promote deep learning. *Educational Studies in Mathematics*, 82(2), 183-199.
- Stein, M.K & Smith M.S. (1998). Selecting and creating mathematical tasks: from research to practice. *Mathematics Teaching in The Middel School*, *3*(5), 344-350.
- Tourniaire. F. & Pulos, S. (1985). Proportional reasoning: A review of the literature. *Educational Studies in Mathematics*, *16*(2), 181-204.
- Tornroos, J. (2005). Mathematics textbooks, opportunity to learn and student achievement. *Studies in Educational Evaluation*, *31*(4), 315 327.

- Van de Walle, J.A. (2008). Pengembangan Pengajaran Matematika Sekolah Dasar dan Menengah edisi ke-6 jilid 2 (developing primary and high school teaching of mathematics, 6<sup>th</sup> edition, 2<sup>nd</sup> volume. Translated by Dr. Suyono, M.Si. Jakarta: Erlangga.
- Vicent.J, & Stacey, K. (2008). Do mathematics textbooks cultivate shallow teaching? Applying the TIMSS video study criteria to Austalian eight-grade mathematics textbooks. *Mathematics Education Research Journal*, 20(1), 82-107.
- Wijaya. A, Van den Heuvel-Panhuizen, M & Doorman, M. (2015) . Opportunity to learn context based tasks provided by mathematics textbooks. *Educ Stud Math*, 89, 41-65.
- Xin, Y.P. (2007). Word problem solving tasks in textbooks and their relation to student performance. *Journal of Education Research*, 100(6), 347-359.